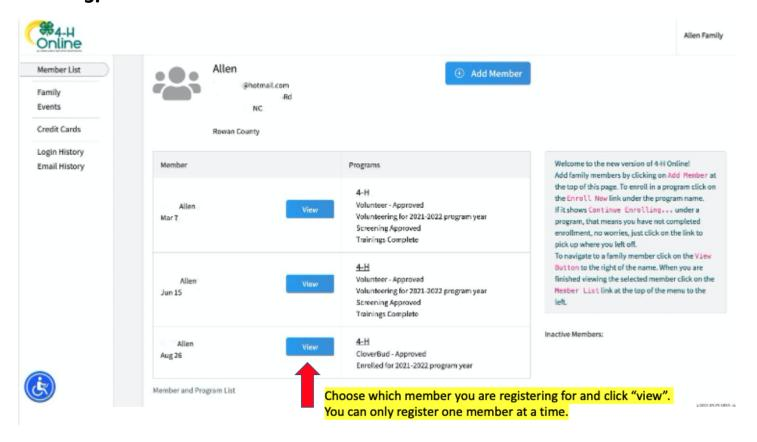
How to register for a 4-H "event" in 4-HOnline

- 1. Go to v2.4honline.com.
- 2. If you already have a profile, login using your email and password.
- 3. If you don't have a profile yet, create your family profile and then add each 4-H member into your profile or any adults who wish to volunteer (parents: do not enroll yourselves unless you want to be a registered volunteer).
- 4. Follow the steps below:

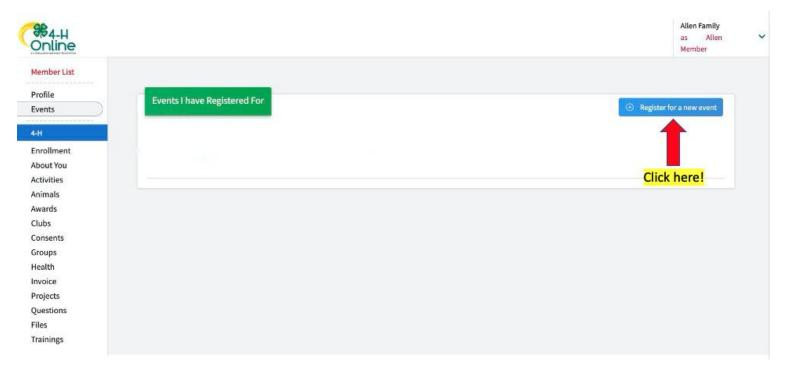
5.

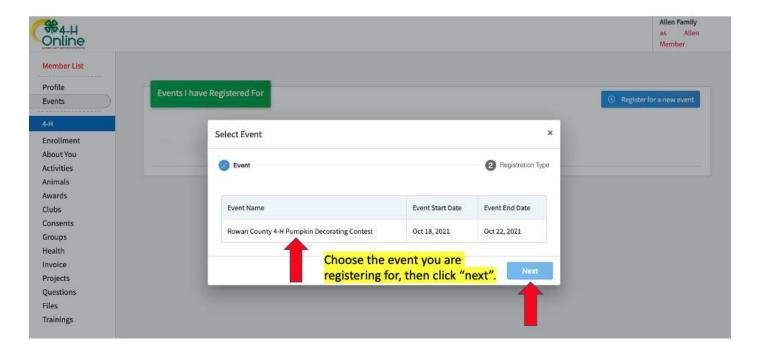


6.

%4-H Online			Allen Family as Allen Member
Member List			
Profile Events	Profile		Edit
4-H	lick "Events".		
Enrollment About You	Middle Name		
Activities	Last Name	Allen	
Animals Awards	Member #		
Clubs	Preferred Name		
Consents Groups	Email		
Health	Mobile Phone		
Invoice Projects	Birthdate	Aug 26	
Questions Files	Subscribe To Emails?	Yes No	
Trainings			
	Address Line 1		

7.





9. Continue through the registration process until you answer all of the questions. Make sure to submit at the end.

If you have another family member that you need to register, go back to your "home" screen and start again by clicking "view" beside of the family member's name.