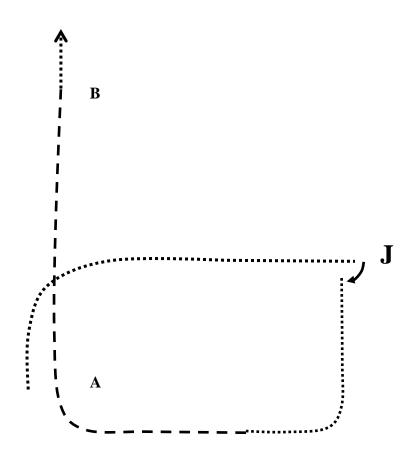
## North Carolina State 4-H Horse Show

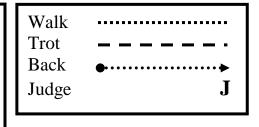
21. Short Stirrup Showmanship in Hand



Be ready and waiting and A.

- 1. Walk to Judge
- 2. Stop and set up for inspection
- 3. When dismissed perform a 90-degree turn
- 4. Walk forward and around corner
- 5. Trot to and around A and continue to B, break to walk to exit

The pattern drawing is only a general description, exhibitors should utilize the arena space to best show their horses.

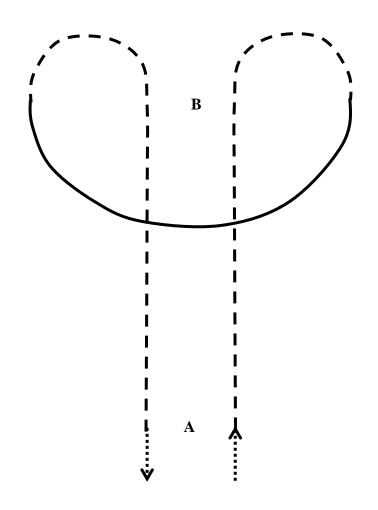


Exhibitors will perform their pattern to the green 4-H cones

## North Carolina State 4-H Horse Show

75. Short Stirrup Equitation on the Flat

**FINALISTS ONLY** 



Be ready and waiting in the in-gate.

- 1. Walk to A, begin trotting on the left diagonal
- 2. Canter on the right lead
- 3. Break to trot, posting on the left diagonal back to A, break to walk to exit

The pattern drawing is only a general description, exhibitors should utilize the arena space to best show their horses.

Walk	
Trot <b>– – – –</b> – <b>–</b> Canter <b>–</b>	
Back •••••••	•••••
Lead Change	Χ
Diagonal Change	//

Exhibitors will perform their pattern to the green 4-H cones