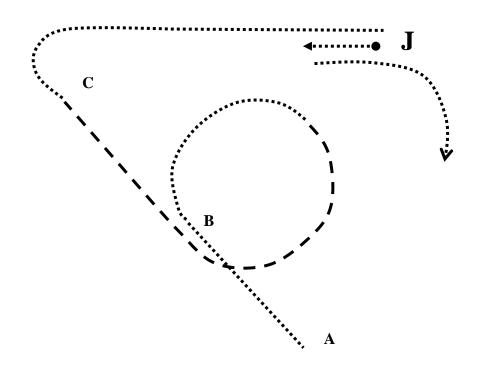
North Carolina State 4-H Horse Show

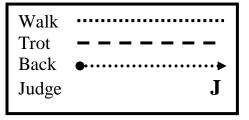
49. Cloverbud Showmanship at Halter



Be ready and waiting at A

- 1. Walk to and around B
- 2. Trot or pleasure gait around B to C
- 3. At C break to walk, walk to judge
- 4. Stop set up for inspection
- 5. When dismissed back a horse length and then walk forward and to the right to exit

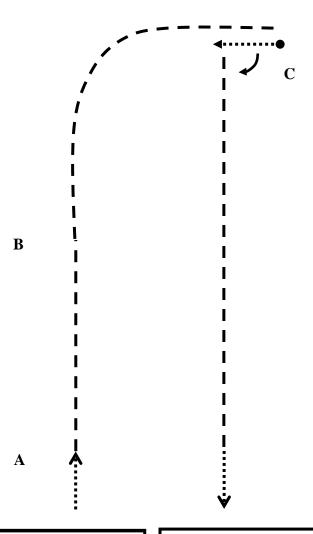
The pattern drawing is only a general description, exhibitors should utilize the arena space to best show their horses.



Exhibitors will perform their pattern to the green 4-H cones

North Carolina State 4-H Horse Show

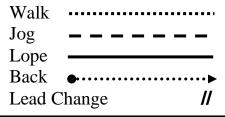
52. Cloverbud Equitation



Be ready and waiting 10ft from A.

- 1. Walk to A, jog/trot/pleasure gait past B to C
- 2. Halt and back a horse length
- 3. Perform a 90-degree turn to the right
- 4. Jog/trot/pleasure gait past B to A, at A break to walk to exit

The pattern drawing is only a general description, exhibitors should utilize the arena space to best show their horses.



Exhibitors will perform their pattern to the green 4-H cones

